Unit 7 Workbook







Unit 7 Workbook

Skills Strand GRADE 1

Core Knowledge Language Arts®



Creative Commons Licensing

This work is licensed under a Creative Commons Attribution-NonCommercial-ShareAlike 3.0 Unported License.



You are free:

to Share — to copy, distribute and transmit the work to \mathbf{Remix} — to adapt the work

Under the following conditions:

Attribution — You must attribute the work in the following manner:

This work is based on an original work of the Core Knowledge® Foundation made available through licensing under a Creative Commons Attribution-NonCommercial-ShareAlike 3.0 Unported License. This does not in any way imply that the Core Knowledge Foundation endorses this work.

Noncommercial — You may not use this work for commercial purposes.

Share Alike — If you alter, transform, or build upon this work, you may distribute the resulting work only under the same or similar license to this one.

With the understanding that:

For any reuse or distribution, you must make clear to others the license terms of this work. The best way to do this is with a link to this web page:

http://creativecommons.org/licenses/by-nc-sa/3.0/

Copyright © 2013 Core Knowledge Foundation www.coreknowledge.org

All Rights Reserved.

Core Knowledge Language Arts, Listening & Learning, and Tell It Again! are trademarks of the Core Knowledge Foundation.

Trademarks and trade names are shown in this book strictly for illustrative and educational purposes and are the property of their respective owners. References herein should not be regarded as affecting the validity of said trademarks and trade names.

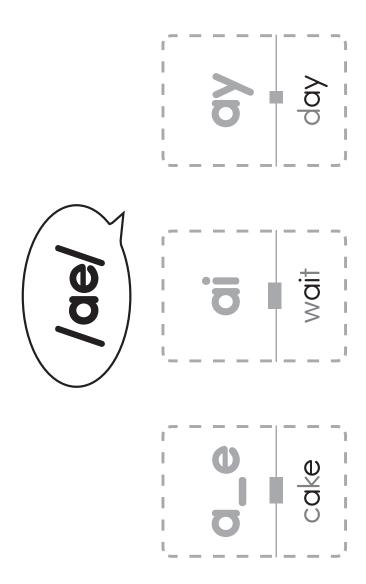
Unit 7 Workbook

This Workbook contains worksheets that accompany many of the lessons from the *Teacher Guide* for Unit 7. Each worksheet is identified by the lesson number in which it is used. The worksheets in this book do not include written instructions for students because the instructions would have words that are not decodable. Teachers will explain these worksheets to the students orally, using the instructions in the Teacher Guide. The Workbook is a student component, which means each student should have a Workbook.



Spelling Words

- 1. fade
- 2. knocked
- 3. knitting
- 4. drinking
- 5. pitch
- 6. wrapper
- 7. hands
- 8. Tricky Word: by



Directions: Have students read the words and use some of them in sentences.

Words with the /ae/ sound spelled 'ai':

m ai n	r ai n	tr ai n
br ai n	br ai d	ai d
t ai l	m ai l	n ai l
expl ai n	excl ai m	ai rplane

Words with the /ae/ sound spelled 'ay':

h ay	w ay	d ay				
s ay	st ay	spr ay				
pl ay	pl ay ing	pl ay er				
Sund ay	weekd ay	somed ay				

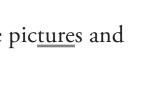
Match the words to the sentences and write them on the lines.

	r ai nstorm	d ay s
	t ai ls	pl a y
- •	Dogs and cats have	·
2.	We need three more characteristics the game.	ildren to
٠.	Yesterd ay we had a bac	1
	There are seven	 in a weel

Sort the words by their spellings for /ae/.

w ai t	h ay stack	m ai lman	ai d		
say	ai m	expl ai n	pl ay		
br ai n	d ay	p ai nt	h ai r		

/ae/ → 'ai'	$/ae/ \rightarrow 'ay'$





In the box are six words. Match them to the pictures and write them on the lines.

airplane mailbox

train chain

pay drivew**ay**













In the box are six words. Match them to the pictures and write them on the lines.

cr**ay**on p**ai**nt tr**ay** h**ay** r**ai**ling m**ai**lman














Martez, Martez, Martez

1. What upsets Kay's dad? Why?

_	_	 	 	 	 	 	_	_	_	 _	 	
_												
_			_									
_												
_		 	 	 	 	 				 	 	 _

Page _____

2. Who is Martez?

Page _____

	What does Martez like to play?
Pag	ge
4.	Do you think Kay likes Martez? What does Kay say?
4.	Do you think K ay likes Martez? What does K ay s ay ?
4. 	Do you think Kay likes Martez? What does Kay say?
4. = 	Do you think Kay likes Martez? What does Kay say?
4. 	
4. 	

Dinner with Kay

- 1. What did Kay's mom serve?
 - She serves corn on the cob.
 - She serves cake.
 - O She serves chips.

Page _____

- 2. Where do the Kay and Martez play?
 - O Kay and Martez play in a pool.
 - O Kay and Martez play in the basement.
 - Kay and Martez play in the attic.

Page _____

- 3. Why did Kay's mom like Martez?
 - O Martez is smart.
 - Martez is a good swimmer.
 - O Martez has good manners.

Page _____

Wri has							via		<i>L</i> 3	<u>ay</u> (lus	C 11	.C
	_	 _	_	_	_	_	_		_	_	_	_			_
		 							_	_					
		 						_							
		 _	_		_	_					_				_
		 													-

4.

Name _____

Spelling Test

1.	 	_		_			_		_	_		_	_	_			_
2	 																_
2.																	_
3.	 				_		_		_		_						_
4.	 _	_	_	_	_	_	_	_	_	_	_	_	_	_	_	_	_
5.	 	_	_	_	_	_	_	_	_	_	_	_	_	_	_	_	_
6.	 			_	_	_	_	_		_	_	_	_			_	
0.																	
7.																	_
8.	 	_	_	_	_	_	_	_		_	_	_	_	_	_	_	_

Mark the sentences that match the pictures.

1.		She is on ice skates. He is sledding.
2.	0	The dog is in the yard. The dog is in the pool.
3.	0	This is an ai rplane. This is an ai rport.
4.	0	This is a barge. This is a car.
5.	0	This is a r ai n jacket. This is for swimming.

6.	O This is a thunderstorm.O This is a stork.
7.	 She is brushing her hair. She is standing on a chair.
8.	 Jim made a clay pot for his sister. Jim made a silver chain for his sister.
9.	 O Dave plays in the rain. O Dave plays with a train.
10.	O This is a handshake.O This is called slapping hands.

Match the words to the pictures and write them on the lines.

1. r**ai**n





2. hair





3. fern





4. mailbox





5. crayon





6. jar 7. forest 8. **ai**rplane 9. barn 10. sn**ai**l

Dear Family Member,

This is a story your child has probably read once, possibly several times, at school. Encourage your child to read the story to you and then talk about it together. The tricky parts in Tricky Words are underlined in gray.

Repeated oral reading is an important way to improve reading skills. It can be fun for your child to repeatedly read this story to a friend, relative, or even a pet.



Martez, Martez, Martez

Kay's dad checks Kay's plate.

"Kay," he says, "have some of your coleslaw! Food is not free!"

Kay smiles. "Food is not free" is something her dad says a lot. He is a man who likes to save as much cash as he can. He hates paying for food that ends up in the trash.

Kay cuts her pork chop and lifts a bite of it into the air.

"Martez likes pork chops," Kay says. "But he hates coleslaw."

Kay pops the bite of pork chop in her mouth. Then she says, "Martez likes to play hopscotch and draw pictures with crayons."



After a bit, she adds, "Martez can run the fastest on the playground."

"Martez, Martez!" says Kay's dad. "Who is this Martez?"

"He's my pal."

"Is Martez in your class?" asks Kay's mom.

Kay nods.

"Is he nice kid?"

"He is the best!"

"So should we invite Martez to visit us for dinner?"

"Yes!" says Kay with a shout. "Can we invite him tomorrow?"





Spelling Words

- 1. escape
- 2. rain
- 3. hair
- 4. explain
- 5. stay
- 6. stray
- 7. display
- 8. Tricky Word: your

The Red Dish

- 1. Which dish has the hot peppers?
 - O The red dish has the hot peppers.
 - O The green dish has the hot peppers.
 - The gray dish has the hot peppers.

Page _____

- 2. What has Kay never had?
 - O Kay has never had hot peppers.
 - O Kay has never had hot corn.
 - O Kay has never had hot rice.

Page _____

3.	What happened after Kay took a bite of the food in the red dish?
	ge
4.	Would you take a bite of the food in the red dish? Why or why not?

Directions: Have students read the sentences and add the missing commas, where needed.

- 1. The nose lips and cheeks are parts of the face.
- 2. My best pal is smart and fun.
- 3. It rained hailed and stormed yesterday!
- 4. We can sit on a bench a chair or a stool.
- 5. Eggs grits and milk are good in the morning.
- 6. Dave Jim and Martez are in my class.
- 7. It's fun to skate glide and play on ice in winter.
- 8. Ben and Bob are waiting for me.

In the Mail

1. What did Kay get from Martez?

Page _____

2. Why do Mexicans talk and write in Spanish?

Page _____

3.	Do you think Martez misses Kay? How do you
	know?
Pa	ge
4.	How does K ay feel when she gets the card? How do
	you know?
— Pa	ge

Can you see the spelling pattern? Fill in the chart.

	Root Word	-ed Word	-ing Word
1.	step	stepped	stepping
2.	fish		
3.	dip		
4.	hatch		
5.	flip		
6.	hunt		

Choose two -ed words and two -ing words and write a sentence with each one.

- 1.
- 2.

3.		 	 	 	 	 	
4.		 	 	 	 	 	
	- —	 	 	 	 	 	

The Holiday

- 1. The Mexican flag is. . .
 - O black and white.
 - O white and pink.
 - O green, red, and white.

Page _____

- 2. Which day is a big holiday for Mexicans?
 - O September 16th is a big holiday for Mexicans.
 - O December 16th is a big holiday for Mexicans.
 - O March 16th is a big holiday for Mexicans.

Page _____

- 3. Who broke free from the Spanish?
 - O Spain broke free from the Spanish.
 - O Mexico broke free from the Spanish.
 - O The U.S. broke free from the Spanish.

Page _____

4.	Who was Hidalgo?
Pa	ge

Dear Family Member,

This is a story your child has probably read once, possibly several times, at school. Encourage your child to read the story to you and then talk about it together. The tricky parts in Tricky Words are underlined in gray.

Repeated oral reading is an important way to improve reading skills. It can be fun for your child to repeatedly read this story to a friend, relative, or even a pet.



The Red Dish

The next day, Kay has dinner with Martez and his mom and dad. Martez's mom and dad are from Mexico.

They have a Mexican dish with peppers, corn, and rice all mixed up. There are two dishes of it sitting side by side. One dish is red. One is green.

"Are the two dishes the same?" Kay asks.


"Nope," says Martez with a smile. "The stuff in the red dish has lots of hot peppers. The stuff in the green dish has just green peppers, which are not as hot."

Martez points at his dad and says, "My dad likes hot peppers."

His dad smiles and nods.

Martez asks Kay, "Do you like hot peppers?"

Kay shrugs. She has never had hot peppers.



Kay has some food from the green dish. She likes it a lot. She says, "Could I have some from the red dish?"

"You can, but it's hot, hot, hot!" says Martez. "We have a saying in our house: *He is a brave man who has food from dad's red dish!*"

"Brave or perhaps foolish!" says his mom.

Kay is brave—or perhaps foolish. She takes a bite of the peppers from the red dish. Martez looks at her. His mom and dad look, too.

"Do you like it?" asks Martez.

Kay's face starts to get red. She yells, "Hot!"

Her face gets redder and redder.

Martez sees that Kay is in pain. He brings her ice cubes. Kay stuffs some in her mouth and lets them melt. The ice cubes help cool down her mouth.

"Ug!" Kay says, sitting back from her plate. "Those peppers in the red dish are too hot for me! I need to stick to the green dish."

"Still," Martez says, "today you joined the club."

"What club?"

"The I-ate-from-dad's-red-dish-and-am-still-living-to-tell-the-tale club!" says Martez.

Martez and his mom and dad all smile. They like Kay.



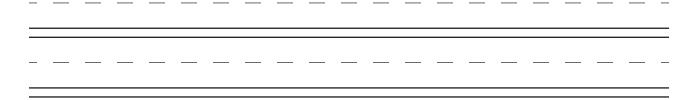
Better Than the Best

1. What Spanish word can Kay say?

								_
 	_							
								_
								_
 	_							

Page _____

2. Where will Kay take a trip with her mom and dad?



Page _____

3.	Who else will be with Kay on her trip?	
		_
		_
		_
		_
		_
Pag	·e	

Fix the sentences by adding?.!,



- 1. The flag's stripes are green white and red
- 2. Kay has coleslaw pork chops corn and greens on her plate
- 3. Do you like to play draw or run
- 4. The Mexican dish has peppers corn and rice all mixed up
- 5. Are the red and green dishes the same
- 6. The food in the red dish is hot hot

Spelling Test

1.	 _	_								_		_	_				
2	 																
2.																	
3.	 																_
4.	 																
1.																	
5.	 																
6.	 _	_	_	_	_	_	_	_	_	_	_	_	_	_	_	_	_
7.	 _	_		_	_	_	_	_	_	_	_	_	_	_	_		_
0	 			_		_		_							_		
8.																	

Fix the sentences by adding?.!,

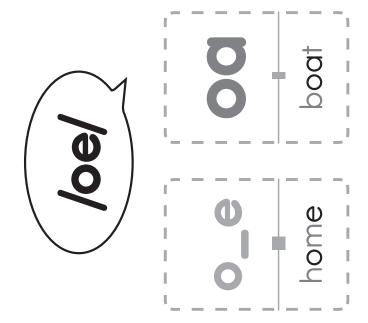
- 1. Martez likes to run play hopscotch swim and draw pictures
- 2. Kay had coleslaw pork chops and corn for dinner
- 3. Would you like one or two scoops
- 4. I like winter spring and summer best
- 5. It's hot hot hot
- 6. Could you explain how to get to the playground
- 7. Mark Ben and Jim saw a black and white skunk
- 8. How would you like to dance with me



Spelling Words

- 1. classmate
- 2. airplane
- 3. gain
- 4. brainstorm
- 5. railway
- 6. layer
- 7. playground
- 8. Tricky Word: who

Name _____



The Long Cab Ride

What were Kay, Martez, and Kay's mom and dad looking for at the airport?

Page __

Directions: Have students reread the story and answer the questions.

What was the name of the man who drove the cab?

Page

3.	Why did it take so long to get to the inn where they were staying?
Pa	ge
4.	Why was Kay's dad upset at the end of the cab ride?
Pas	ore.

Fill the gaps in the sentences with the words from the box.

g**oa**l m**ai**l st**ai**rs
c**oa**t n**ai**ls t**oa**st

- 1. I sent my pal a letter in the ______.
- 2. To make a chair, we need wood, a hammer, and ______.
- 3. We ran up the _____ as fast as we could.
- 4. Pam wore a _____ outside.
- 5. I ate _____ this morning.
- 6. Dave played well and made a _____!

Fill the gaps in the sentences with the words from the box.

cr**ay**on b**ai**t b**oa**t

oak chair gray

1. You can use a ______ to draw the sun.

2. When you mix black and white, you get

3. You need _____ to catch fish.

4. We took a _____ out on the lake.

5. There are _____ trees outside.

6. We need to fix the ______ because one of its legs broke.

Match the words to the pictures and write them on the lines.

crawl	g oa t	coin
ch ai r	moon	h ay
n ai l	g oa l	cloud



















Match the words to the pictures and write them on the lines.

coil	lawn	hook
c oa t	round	tr ai n
pl ay ground	s oa p	spoon




















The Vote

 How did Kay's dad like the cab ride from the airport?

Page _____

2. How did Kay's mom, Kay, and Martez like the cab ride from the airport?

Page _____

3.	What do they vote on?
Pa	ge
	Which would you like better, the book or Mister Gomez? Why?
	Which would you like better, the book or Mister
	Which would you like better, the book or Mister
	Which would you like better, the book or Mister
	Which would you like better, the book or Mister
	Which would you like better, the book or Mister

Mister Gomez

1. Who were the Aztecs?

_	 	 _								
										_
										_
_	 	 _								
_										_
_		 			 			 		

Page _____

2. What goal did Cortez have?



Page _____

Page _				

Cut out the boxes on Worksheet 14.2 and stick them on this sheet in the proper order.

Planting Seeds

The steps tell you how to plant seeds.

1.	picture	sentence	
2.	picture	sentence	
3.	picture	sentence	
4.	picture	sentence	
5.	picture	sentence	

Result: If you do all of the steps, you will soon have seedlings and then plants.

Cut out the boxes and stick them on Worksheet 14.1 in the proper order.



Keep the soil moist.



Place soil in a pot.



Make holes in the soil.



Close holes and wet the soil.



Place the seeds in the holes, one seed per hole.

Dear Family Member,

This is a story your child has probably read once, possibly several times, at school. Encourage your child to read the story to you and then talk about it together. The tricky parts in Tricky Words are underlined in gray.

Repeated oral reading is an important way to improve reading skills. It can be fun for your child to repeatedly read this story to a friend, relative, or even a pet.



Better Than the Best

Kay has started to spend a lot of time with Martez.

She has started to use some Spanish words, too.

When her dad spoons rice onto her plate one day, Kay says *gracias*. Then she explains that *gracias* is Spanish for *thank you*.

Kay's mom says, "Kay, would you like to have a chance to use those Spanish words of yours in Mexico?"

"Are you kidding?" Kay exclaims. "That would be the best!"

"Well, your dad and I have planned a trip to Mexico."

Kay shouts, "Yippee!"




Kay's mom has a big smile on her face. She says, "How would you like to bring Martez with you on the trip?"

Kay's jaw drops. "If Martez is on the trip, that would be better than the best!" she says.

Her mom adds, "Martez just needs to ask his mom and dad."

Kay jumps up and shouts, "I can't wait to tell Martez!"



Name _____

15.1

Spelling Test

1.	 _			_	_	_	_	_	_	_	_	_	_	_	_	_	_
2.	 																_
3.	 _	_	_		_	_	_	_	_	_	_	_	_	_	_		_
4.	 _	_	_	_	_		_					_		_	_	_	_
5.	 _	_	_	_	_	_	_	_	_	_	_	_	_	_	_		_
6.	 _	_					_	_									_
7.	 																_
8.	 				_	_	_	_	_	_	_	_	_	_	_	_	_

A House in the Clouds

- 1. What did Kay and Martez see?
 - They three shrines.
 - O They saw three snakes.
 - O They saw three stars.

Page _____

- 2. What did Kay and Martez have to grab on to when they made their way to the top?
 - O Kay and Martez had to grab on to a chain.
 - O Kay and Martez had to grab on to a rope.
 - Kay and Martez had to grab on to Mr. Gomez.

Page _____

Directions: Have students reread the story and answer the questions

- 3. What do Kay's mom and dad look like from the top?
 - O Kay's mom and dad look like bugs.
 - O Kay's mom and dad look like goats.
 - O Kay's mom and dad look like flakes.

4.	What did the Aztecs use the shrines for?
Pa	ge
4.	Would you like to get up to the top of the shrine? Why or why not?

Plan Template
The steps tell you how to:
1.
2.
2.
3.
4.
4.
5.
Result:

ions on how to draw the sun or how to feed a pet. Have the student write complete	
the stud	
t. Have	
feed a pe	
or how to	
the sun	
to draw	
noq uo s	
struction	
draft in:	
ns: Have students	
Directions: E	sentences.

	Draft	
Th	e steps tell you h <u>ow</u> to	
		. <u> </u>
1.		
2.		
3.		
4.		
		·
5.		

esuit: ii y	you do a	ll of the	steps, tr	<u> </u>	
	_				

The Market

1. What were some things that were on sale at the market?

Page _____

- 2. What did Kay's mom spot that she liked at the market?
 - O Kay's mom liked a basket.
 - O Kay's mom liked a green hat.
 - O Kay's mom liked a red mask with glitter.

3.	Did Kay's mom think she could get the mask for less than the price tag said? Why or why not?
Pa	ge
4.	Why do you think the man sells the mask for less than fifteen?

Check the Draft

Step by Step

1. Check that you named your steps with a title.	
2. Check that you wrote a starting sentence.	
3. Check that you wrote what to do as step one.	
4. Check that you wrote what to do next.	
5. Check that you wrote what to do last.	
5. Check that you finished with the result.	
6. Aa, Bb, Cc and ? . !	
8. Check that the words are spelled well.	

Fix the sentences by adding?.!,

- 1. The rainforest is hot wet and has a thick layer of trees
- 2. Martez yells makes noises and slides down the zip line
- 3. Can Kay's dad rent the masks fins and tanks
- 4. Kay sees fish crabs and a starfish on her dive
- 5. The Aztecs had a sun god a moon god and a rain god
- 6. Are there trinkets knickknacks and baskets at the market

A Rainforest Ride

1. What is the rainforest like?

_	 	_								
										_
_	 	_								
										_
										_
_	 	_								

Page _____

2. Where is the zip line? Is it safe?

3. What does Martez do on the zip line?				
Pas	ge			

Dear Family Member,

This is a story your child has probably read once, possibly several times, at school. Encourage your child to read the story to you and then talk about it together. The tricky parts in Tricky Words are underlined in gray.

Repeated oral reading is an important way to improve reading skills. It can be fun for your child to repeatedly read this story to a friend, relative, or even a pet.



A House in the Clouds

The next day, Mister Gomez takes Martez, Kay, and Kay's mom and dad on a trip.


In the car, Mister Gomez says, "You will like this next place. The stones there have stood there for much, much longer than the last stones."

When they get to the site, the children see three vast piles of stone, all of which rise to a point and seem to scrape the clouds. One of them is so big that Kay and Martez have to tilt their necks all the way back to see the top of it.

"Goodness!" says Kay's mom.

"Cool!" says Martez.

"Was this a shrine?" Kay's mom asks.



"Yes," says Mister Gomez. "This was a shrine to a snake god. That one there was a shrine to the sun god. And that one was a shrine to the moon god."

"Were they Aztec shrines?" Martez asks.

"Sort of," Mister Gomez says. "The Aztecs came after. The shrines were set up way back in the past. But the Aztecs came here and added to the shrines. This was an important place for them. They came here to offer gifts to their gods."

"Can we get to the top of one of them?" asks Kay.

"Yes, you can," says Mister Gomez, "if your mom and dad say it's fine. But you must grab on to the rope."


Kay and Martez make their way to the top.

It takes them a long time to get there. From the top, they can see for miles and miles.

Martez yells, "Kay and I have a house in the clouds!"

Kay says, "Look! Mom and Dad look like bugs from up here!"

Kay waves her hands at her mom and dad. They wave back.



Sheet A

Shark and Wee Fish	4
Shark swam by the reef. Sharp teeth glittered in	13
his mouth. He shouted to the fish, "I will have a	24
hundred of you for my lunch!"	30
The fish were scared. They went and hid in a cave.	41
"Shark will not get us in here!" one of the fish said.	53
"He is too big to swim in."	60
After a while, one of the fish went out to check and	71
see if Shark had left. His name was Wee Fish.	82
Wee Fish swam out of the cave. He soon found	92
himself face to face with Shark.	98
Shark snarled, "Here's a nice fish for my lunch!"	107
Wee Fish had to think fast.	113
"Stop!" he shouted in his loudest voice. "I am the	123
king of this reef! All of the fish here are scared of me,	136
and you should be, too!"	141
Shark smiled. Wee Fish was just three inches long.	150
Shark was ten feet long. He had teeth in his mouth	161
that were bigger than Wee Fish.	167

"Is this some sort of joke?" Shark said. "Why	176
would fish be scared of you?"	182
"Swim next to me and you will see," Wee Fish said.	193
Shark swam with Wee Fish. They came upon some	202
spotted fish. When the spotted fish saw Shark, they	211
got scared and swam off.	216
Shark and Wee Fish swam up to some striped fish.	226
When the striped fish saw Shark, they got scared and	236
swam off.	238
"Well, well," said Shark to himself. "It's odd, but it	248
looks like the fish are scared of Wee Fish, just as he	260
said." (Shark did not see that the fish were scared of	271
him.)	272
Shark and Wee Fish swam up to some silver fish.	282
When the silver fish saw Shark, they got scared and	292
swam off.	294
Then Shark started to think. "All of the fish are	304
scared of Wee Fish," he said to himself. "Perhaps I	314
should be scared of him, too."	320
All of a sudden, Shark felt scared. He swam off.	330
And from then on, he never went back to that reef.	341

Sheet B

1. Why did the fish hide in a cave?

- A. They were scared of Wee Fish.
- B. They were scared of Shark.
- C. There was fish food in the cave.

2. Shark said he would have Wee Fish for lunch. What did Wee Fish tell him?

- A. He said that it was not nice for Shark to munch on fish.
- B. He said that all of the fish were scared of him and Shark should be, too.
- C. He said that Shark was nice looking.

3. Who is bigger, Wee Fish or Shark?

- A. Wee Fish is bigger.
- B. Shark is bigger.
- C. They are the same size.

4. What did the spotted fish do when they saw Wee Fish and Shark?

- A. They smiled at them.
- B. They got scared and swam off.
- C. They shouted at Wee Fish.

5. What were the striped fish scared of?

- A. They were scared of Wee Fish.
- B. They were scared of Shark.
- C. They were scared of the spotted fish.

6. Why did Shark swim off at the end?

- A. He was scared of Wee Fish.
- B. He was sick of hunting for fish.
- C. There were no fish left for him to catch.

7. Which statement best sums up what happened in this tale?

- A. Shark tricked Wee Fish.
- B. Shark ate Wee Fish.
- C. Wee Fish tricked Shark.

19.3

Grade 1 CKLA End-of-Year Summary

Teacher Name	Student Name

Benchmarks

Silent Reading Comprehension Assessment:

Students who answer **4 or fewer out of 7** correctly appear to have **poor preparation** for Grade 2. Students who answer **5 out of 7** questions correctly appear to have **adequate preparation** for Grade 2. Students who answer **6 or 7 out of 7** questions correctly have **good-outstanding preparation** for Grade 2.

Optional Oral Reading Comprehension Assessment (on Repeated Reading)

Students who answer **3 or fewer out of 6** correctly appear to have **poor preparation** for Grade 2. Students who answer **4 out of 6** questions correctly appear to have **adequate preparation** for Grade 2. Students who answer **5 or 6 out of 6** questions correctly have **good-outstanding preparation** for Grade 2.

Fluency Assessment:

Students who score in the 25th or lower percentile are below grade level.

Students who score in the 50th percentile are on grade level.

Students who score in the **75th–90th** or above percentile are **above grade level**.

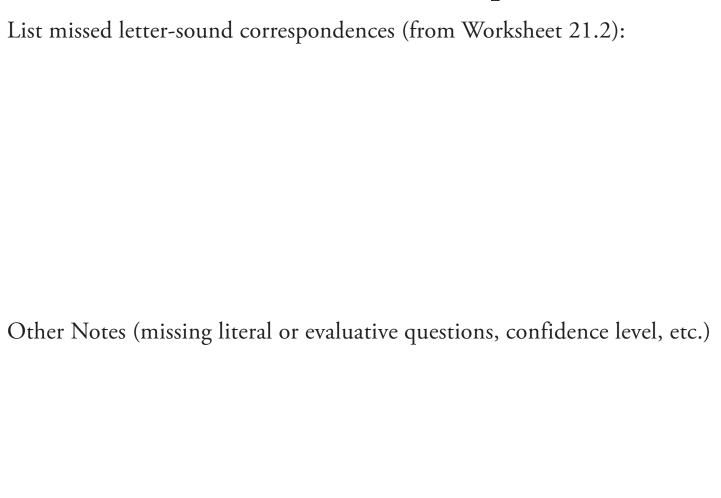
Word Reading in Isolation Assessment:

Students who read **40 or fewer words out of 60** correctly have **poor preparation** for Grade 2. Students who read **41–49 out of 60** correctly have **adequate preparation** for Grade 2. Students who read **50 or more out of 60** correctly have **good-outstanding preparation** for Grade 2.

Test Scores									
Silent Reading Comprehension Score	/7 and	% Accuracy							
Optional Oral Comprehension Score (on Repeated Reading) W.C.P.M.	/6 and	%-ile Rank							
Word Reading in Isolation	/60 and	% Accuracy							

Word Reading in Isolation	/60 and	% Accura
Recommended Placement for Next Year		
Needs intensive remediation	Below level	
On level	Above level	

Missed Letter-Sound Correspondence



The Dive

1. Where do K**ay**, Martez, and K**ay**'s mom and dad visit?

Page _____

2. Name some things that Kay and Martez do at the Gulf of Mexico.

3.	What do they see when they dive and look at the reef?
Paş	ge
4.	Would you like to dive in the Gulf of Mexico? Why or why not?
	of wify flot.
 	Of Wily Hot.

Shark and Wee Fish	4
Shark swam by the reef. Sharp teeth glittered in	13
his mouth. He shouted to the fish, "I will have a	24
hundred of you for my lunch!"	30
The fish were scared. They went and hid in a cave.	41
"Shark will not get us in here!" one of the fish said.	53
"He is too big to swim in."	60
After a while, one of the fish went out to check and	71
see if Shark had left. His name was Wee Fish.	82
Wee Fish swam out of the cave. He soon found	92
himself face to face with Shark.	98
Shark snarled, "Here's a nice fish for my lunch!"	107
Wee Fish had to think fast.	113
"Stop!" he shouted in his loudest voice. "I am the	123
king of this reef! All of the fish here are scared of me,	136
and you should be, too!"	141

Shark smiled. Wee Fish was just three inches long.

Shark was ten feet long. He had teeth in his mouth

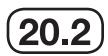
that were bigger than Wee Fish.

© 2013 Core Knowledge Foundation

150

161

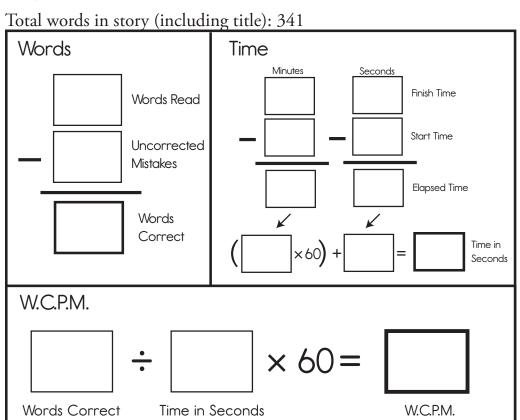
"Is this some sort of joke?" Shark said. "Why	176
would fish be scared of you?"	182
"Swim next to me and you will see," Wee Fish said.	193
Shark swam with Wee Fish. They came upon some	202
spotted fish. When the spotted fish saw Shark, they	211
got scared and swam off.	216
Shark and Wee Fish swam up to some striped fish.	226
When the striped fish saw Shark, they got scared and	236
swam off.	238
"Well, well," said Shark to himself. "It's odd, but it	248
looks like the fish are scared of Wee Fish, just as he	260
said." (Shark did not see that the fish were scared of	271
him.)	272
Shark and Wee Fish swam up to some silver fish.	282
When the silver fish saw Shark, they got scared and	292
swam off.	294
Then Shark started to think. "All of the fish are	304
scared of Wee Fish," he said to himself. "Perhaps I	314
should be scared of him, too."	320
All of a sudden, Shark felt scared. He swam off.	330
And from then on, he never went back to that reef.	341



W.C.P.M. Calculation Worksheet

Student:			
Date:	 	 	

Story: Shark and Wee Fish



Compare the student's W.C.P.M. score to national norms for Spring of Grade 1 (Hasbrouck and Tindal, 2006):

Reading Time for this story	W.C.P.M	National Percentiles for Spring, Grade 1
3:05	111	90th
4:10	82	75th
6:45 (or 265 words at 5:00)	53	50th
8:30 (or 200 words at 5:00)	40	
12:10 (or 140 words at 5:00)	28	25th
22:30 (or 75 words at 5:00)	15	10th

At the Airport

1. How much cash did Kay's dad have left at the end of the trip?

Page _____

2. How did Kay's dad act at the airport?

Page _____

3. Where had Kay's dad tucked his passport?						
	\circ	He had tucked it in his pants pocket.				
	0	He had tucked it in a bag.				
	0	He had tucked it in his jacket pocket.				
Pag	ge					
4.	Wh	at did K ay tell her dad at the end?				
Paş	ge					

Word Reading in Isolation Assessment									
	а	b	С	d	е				
1	throne	weekday	large	rinse	blanket				
2	mermaid	brushed	etch	frigid	spark				
3	fanned	bouncing	ginger	sleeve	write				
4	oak	topsoil	absence	coached	fence				
5	choice	knotted	wheel	smooth	tribute				
6	landscape	whisper	squawk	cancel	arch				
7	honk	object	involve	trace	ordered				
8	excuse	zone	bedside	woolen	pitchfork				
9	saying	gather	knock	shimmer	waist				
10	wrist	horse	gained	loaded	iceberg				
11	suspense	air	concept	yawn	shrank				
12	short	outlook	sprout	transform	challenge				

																1	1								_
	Φ	blanket	/b/ /l/ /a/ /ng/ • /k/ /e/ /t/	spark	/s/ /p/ /ar/ /k/	write	/r/ /ie/ /t/	fence	/f/ /e/ /n/ /s/	tribute	/t/ /r/ /i/ /b/ • /ue/ /t/	arch	/ar/ /ch/	ordered	/or/ • /d/ /er/ /d/	pitchfork	/p/ /i/ /ch/ • /f/ /or/ /k/	waist	/w/ /ae/ /s/ /t/	iceberg	/ie/ /s/ • /b/ /er/ /g/	shrank	/sh/ /r/ /a/ /ng/ /k/	challenge	/ch/ /a/ /l/ • /e/ /n/ /j/
neet	σ	rinse	/r/ /i/ /n/ /s/	frigid	/f/ /r/ i/ /j/ • /i/ /d/	sleeve	/s/ /l/ /ee/ /n/	coached	/k/ /oe/ /ch/ /t/	smooth	/s/ /m/ / <u>oo</u> / / th /	cancel	/k/ /a/ /n/ • /s/ /e/ /l/	trace	/t/ /r/ /ae/ /s/	woolen	/w/ /oo/ /l/ • /e/ /n/	shimmer	/sh/ /i/ /m/ • /er/	loaded	/l/ /oe/ /d/ • /e/ /d/	yawn	/y/ /aw/ /n/	transform	/t/ /r/ /a/ /n/ /s/ • /f/ /or/ /m/
Word Reading in Isolation Scoring Sheet	U	large	/I/ /ar/ /j/	etch	/e/ /ch/	ginger	/j/ /i/ /n/ • /j/ /er/	absence	/a/ /b/ • /s/ /e/ /n/ /s/	wheel	/l/ /ee/ /l/	squawk	/s/ /qu/ /aw/ /k/	involve	/i/ /n/ • /v/ /o/ /// /i/	bedside	/b/ /e/ /d/ • /s/ /ie/ /d/	knock	/n/ /o/ /k/	gained	/g/ /ae/ /n/ /d/	concept	/k/ /o/ /n/ • /s/ /e/ /p/ /t/	sprout	/s/ /p/ /r/ /on/ /t/
Word Readin	Q	weekday	/w/ /ee/ k/ • /d/ /ae/	brushed	/b/ /r/ /u/ /sh/ /t/	bouncing	/b/ /i/ • /s/ /u/ /no/ /q/	topsoil	/t/ /o/ /p/ • /s/ /oi/ /l/	knotted	/n/ /o/ /t/ • /e/ /d/	whisper	/w/ /i/ /s/ • /p/ /er/	object	/o/ /b/ • /j/ /e/ /k/ /t/	zone	/z/ /oe/ /n/	gather	/g/ /a/ / <u>th</u> / • /er/	horse	/h/ /or/ /s/	air	/ae/ /r/	outlook	/ou/ /t/ • /l/ /oo/ /k/
	æ	throne	/th/ /r/ /oe/ /n/	mermaid	/m/ /er/ • /m/ /ae/ /d/	fanned	/f/ /a/ /n/ /d/	oak	/oe/ /k/	choice	/ch/ /oi/ /s/	landscape	/l/ /a/ /n/ /d/ • /s/ /k/ /ae/ /p/	honk	/h/ /o/ /ng/ /k/	excase	/e/ /x/ • /k/ /ne/ /s/	saying	/s/ /ae/ • /i/ /ng/	wrist	/r/ /i/ /s/ /t/	esuedsns	/s/ /n/ /e/ /b/ /e/ /n/ /s/	short	/sh/ /or/ /t/
		-		8		က		4		2		9		7		œ		6		9		F		12	

Directions: Have students sort the words according to the spellings that stand for the lael sound.

saying		
pl ai n	play	tr ai n
planes	game	days
Gail	same	p ai n
Dave	wait	gray

$/ae/ \rightarrow 'ay'$		
$/ae/ \rightarrow 'ai'$		
a_e,		

						ı	
ı	I	1		I			

1	1			

Directions: Have students sort the words according to the spellings for the loel sound.

stone	bone
home	coat
t oa d	tone
r oa d	boat

/oe/ → 'oa'					
0e/ → 'o_e'					



Cut out the word cards and stick them on Worksheet PP4.

Mond ay	weekd ay
p ai ls	r ai sins
wait	r ai ning
h ay stack	n ai ls
tr ai ns	d ay time

Sort the word cards from Worksheet PP3 by their spellings for / ae/ and stick them in the boxes.

$/ae/ \rightarrow 'ay'$			
$/ae/ \rightarrow `ai'$			



Cut out the word cards and stick them on Worksheet PP6.

r oa d	explode
smoke	rode
toad	stove
bathrobe	jokes
oak	wrote

Sort the word cards from Worksheet PP5 by their spellings for /oe/ and stick them in the boxes.

/oe/ → 'oa'

Sort the words by their spellings for /ae/.

ai rplane	tray	drained	paying	spray
driveway	playground	armch ai r	mailbox	grains
	$/ae/ \rightarrow `ai'$		$/ae/ \rightarrow 'ay'$	
		 	 	I
				1 1
		1		1

$/ae/ \rightarrow ay$								
ai'		 						

Sort the words by their spellings for /oe/.

r oa ds	poke	thr oa t	home	t oa st
s oa ked	joke	gr oa ning	dome	throne

/oe/ → 'o_e'	/oe/ → 'oa'

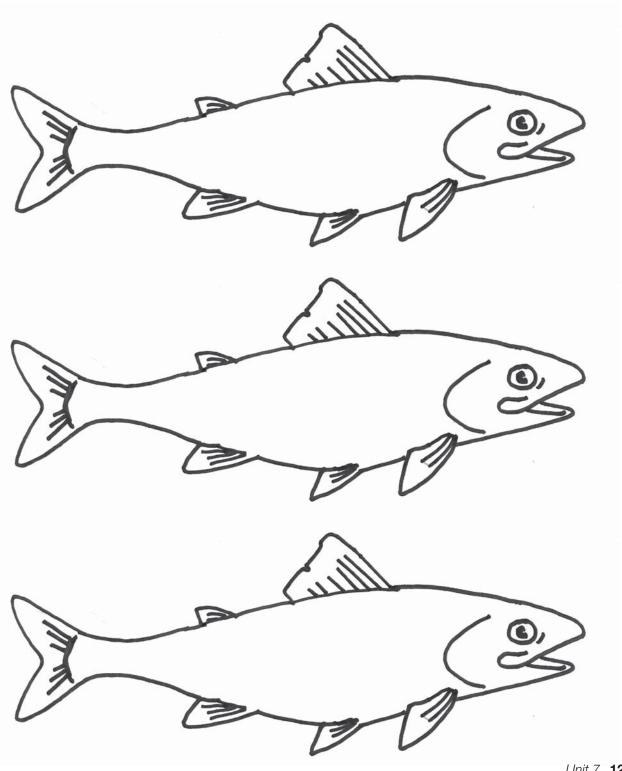
Directions: Have students color the boxes that contain words with the |a| sound as in hat in one color and the boxes that contain words with the lael sound as in paper in another color.

rate	match	dancer
glance	late	backpack
pace	Shane	lame
make	camped	banks

Directions: Have students color the boxes that contain words with the lol sound as in hot in one color and the boxes that contain words with the loel sound as in home in another color.

throne	comic	frosting
knock	poked	doghouse
holes	close	spoke
wrote	pocket	contest

Template for Fishing Pond Exercise



Mark the words that are said. Then write them on the lines.

1.	got	goat	
2.	change	chain	
3.	plain	path	
4.	tone	toned	
5.	bare	pair	
6.	play	plain	
7.	coat	boat	
8.	rain	road	
9.	say	stay	

Write yes or no on the lines.

- 1. Is **oa**k from a tree?
- 2. Do plants have brains?
- 3. Can you doze in a chair?
- 4. Do you sleep on a boat?
- 5. Can you think with your nose?
- 6. Can a stone float?
- 7. Is the word Jane a name?
- 8. Can you stay at a home?

9.	Can t oa ds pl ay soccer?	
10.	Is toast green?	
11.	Can you s ai l in a b oa t?	
12.	Do whales have n ai ls?	
13.	Is summer hotter than winter?	
14.	Is the word <i>cat</i> a noun?	
15.	Are coals hot?	
16.	Can you make an ai rplane?	

Match the words to the pictures and write them on the lines.

bath	g oa t	st ai rs
ch ai r	home	h ay
c oa t	g oa l	h ai r




















Match the words to the pictures and write them on the lines.

r ai n	rope	ai rplane
oa k tree	t oa d	tr ai n
pl ay ground	s oa p	dance



















Match the words to the pictures and write them on the lines.

1. goat





2. mailbox





3. toaster





4. snail





5. c**oa**t





- 1. Dave Kay and Gail are my pals.
- 2. In the winter you need a hat mittens and a thick coat.
- 3. Panthers snakes and moles can be all black.
- 4. I'd like to have a cat a goat or a toad for a pet.
- 5. I had to write stamp and mail a letter yesterday.
- 6. Shirts can be green red or pink.
- 7. I like toast with jam cheese and chips for a snack.

CORE KNOWLEDGE LANGUAGE ARTS

Series Editor-in-Chief E. D. Hirsch, Jr.

PRESIDENT Linda Bevilacqua

EDITORIAL STAFF

Carolyn Gosse, Senior Editor - Preschool Khara Turnbull, Materials Development Manager Michelle L. Warner, Senior Editor - Listening & Learning

Mick Anderson Robin Blackshire Maggie Buchanan Paula Coyner Sue Fulton Sara Hunt Erin Kist Robin Luecke Rosie McCormick Cynthia Peng Liz Pettit Ellen Sadler Deborah Samley Diane Auger Smith Sarah Zelinke

DESIGN AND GRAPHICS STAFF

Scott Ritchie, Creative Director

Kim Berrall Michael Donegan Liza Greene Matt Leech Bridget Moriarty Lauren Pack

CONSULTING PROJECT MANAGEMENT SERVICES

ScribeConcepts.com

Additional Consulting Services

Ang Blanchette Dorrit Green Carolyn Pinkerton

ACKNOWLEDGMENTS

These materials are the result of the work, advice, and encouragement of numerous individuals over many years. Some of those singled out here already know the depth of our gratitude; others may be surprised to find themselves thanked publicly for help they gave quietly and generously for the sake of the enterprise alone. To helpers named and unnamed we are deeply grateful.

CONTRIBUTORS TO EARLIER VERSIONS OF THESE MATERIALS

Susan B. Albaugh, Kazuko Ashizawa, Nancy Braier, Kathryn M. Cummings, Michelle De Groot, Diana Espinal, Mary E. Forbes, Michael L. Ford, Ted Hirsch, Danielle Knecht, James K. Lee, Diane Henry Leipzig, Martha G. Mack, Liana Mahoney, Isabel McLean, Steve Morrison, Juliane K. Munson, Elizabeth B. Rasmussen, Laura Tortorelli, Rachael L. Shaw, Sivan B. Sherman, Miriam E. Vidaver, Catherine S. Whittington, Jeannette A. Williams

We would like to extend special recognition to Program Directors Matthew Davis and Souzanne Wright who were instrumental to the early development of this program.

SCHOOLS

We are truly grateful to the teachers, students, and administrators of the following schools for their willingness to field test these materials and for their invaluable advice: Capitol View Elementary, Challenge Foundation Academy (IN), Community Academy Public Charter School, Lake Lure Classical Academy, Lepanto Elementary School, New Holland Core Knowledge Academy, Paramount School of Excellence, Pioneer Challenge Foundation Academy, New York City PS 26R (The Carteret School), PS 30X (Wilton School), PS 50X (Clara Barton School), PS 96Q, PS 102X (Joseph O. Loretan), PS 104Q (The Bays Water), PS 214K (Michael Friedsam), PS 223Q (Lyndon B. Johnson School), PS 308K (Clara Cardwell), PS 333Q (Goldie Maple Academy), Sequoyah Elementary School, South Shore Charter Public School, Spartanburg Charter School, Steed Elementary School, Thomas Jefferson Classical Academy, Three Oaks Elementary, West Manor Elementary.

And a special thanks to the CKLA Pilot Coordinators Anita Henderson, Yasmin Lugo-Hernandez, and Susan Smith, whose suggestions and day-to-day support to teachers using these materials in their classrooms was critical.



CREDITS

Every effort has been taken to trace and acknowledge copyrights. The editors tender their apologies for any accidental infringement where copyright has proved untraceable. They would be pleased to insert the appropriate acknowledgment in any subsequent edition of this publication. Trademarks and trade names are shown in this publication for illustrative purposes only and are the property of their respective owners. The references to trademarks and trade names given herein do not affect their validity.

All photographs are used under license from Shutterstock, Inc. unless otherwise noted.

ILLUSTRATORS AND IMAGE SOURCES

Cover: Shutterstock; Title Page: Shutterstock; Take Home Icon: Core Knowledge Staff; 2.2: Shutterstock; 2.2 (front bottom center): Ildar Sagdejev / Wikimedia Commons / Creative Commons Attribution-Share Alike 2.0 Generic, http://creativecommons.org/licenses/by-sa/2.0/deed.en / Modified from Original; 5.2: Shutterstock; 5.2 (dog): Erika Steer / Wikimedia Commons / Creative Commons Attribution-Share Alike 2.0 Generic, http://creativecommons.org/licenses/by-sa/2.0/deed.en / Modified from Original; 5.2 (woman brushing hair): public domain; 5.3: Shutterstock; 5.4: Dustin Mackay; 8.3: Dustin Mackay; 12.2: Shutterstock; 14.2: Shutterstock; 14.2 (fourth from top): Theornamentalist / Wikimedia Commons / Creative Commons Attribution-Share Alike 3.0 Unported, http://creativecommons.org/licenses/by-sa/3.0/deed.en / Modified from Original; 14.3: Dustin Mackay; 18.3: Dustin Mackay; PP11: Core Knowledge Staff; PP14: Shutterstock; PP15: Shutterstock

Regarding the Shutterstock items listed above, please note: No person or entity shall falsely represent, expressly or by way of reasonable implication, that the content herein was created by that person or entity, or any person other than the copyright holder(s) of that content.



Unit 7 Workbook

Skills Strand GRADE 1

The Core Knowledge Foundation www.coreknowledge.org